Risk of Disease in Wild Sheep



Peregrine L. Wolff, DVM Nevada Department of Wildlife

Mid 1800's reports of

- Die–offs in bighorns
- Populations with shared habitats failed to expand
- Extirpations in OR, WA, S.W. ID, N.E. CA and N. NV



Since the 80's accidental and experimental contact

Wild sheep and other sheep species
Wild Sheep and other ruminant / livestock species



Contact between domestic sheep and wild sheep is a risk factor for disease

What does the Science tell us?

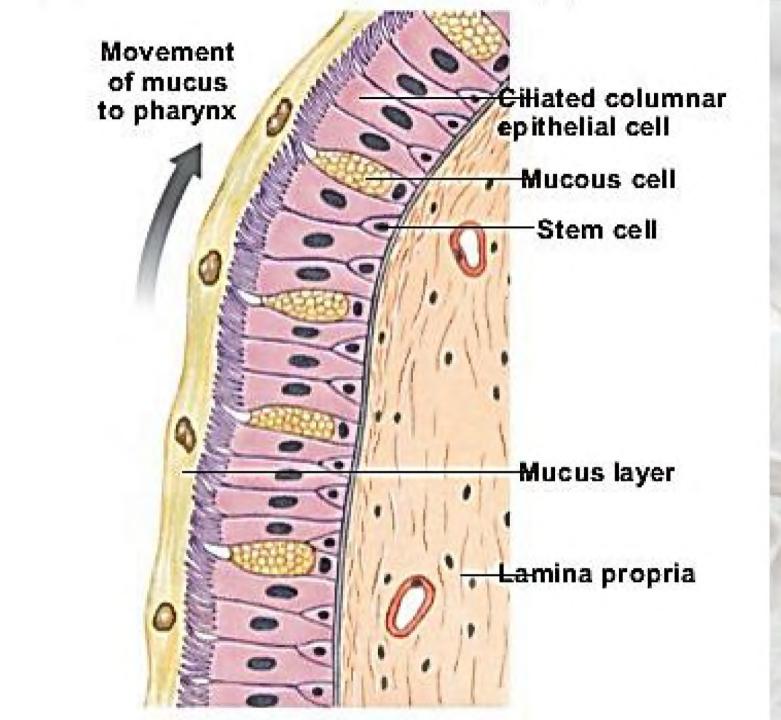


Domestic sheep and goats carry bacteria that are foreign to wild sheep

This often results in and all age die-off or Epizootic pneumonia of wild sheep

Polymicrobial pneumonia

that is initiated by infection with the bacteria *Mycoplasma ovipneumoniae* (M. ovi)



Bacteria that live in the back of the throat move down to the lungs causing pneumonia



Outcomes for herds

- Complete loss of the entire herd
- Loss of all age classes followed by <u>many</u> years of poor lamb recruitment
- Loss of all age classes followed by a <u>few</u> years of poor lamb recruitment
- Minimal impact on herd

Why Variable Outcomes?

Pathogen related

- Chronic Carriers
- Strain type

Herd Density Nutrition Genetics Other Environmental factors

5-20% of survivors may still carry the bacteria

In some herds lamb survival can be 0% for many years (+/- 18)

Photo by Stratton: National Park Service

A similar epidemiology of pneumonia has been documented in mountain goats

Neonatal Airway Support ize Weight Gest. Age Insert Depth Such 8.11.204 TGT-3435

Similar to many pathogens, there are multiple strains of M. ovi

which gives us a clue as to the origin of the infection

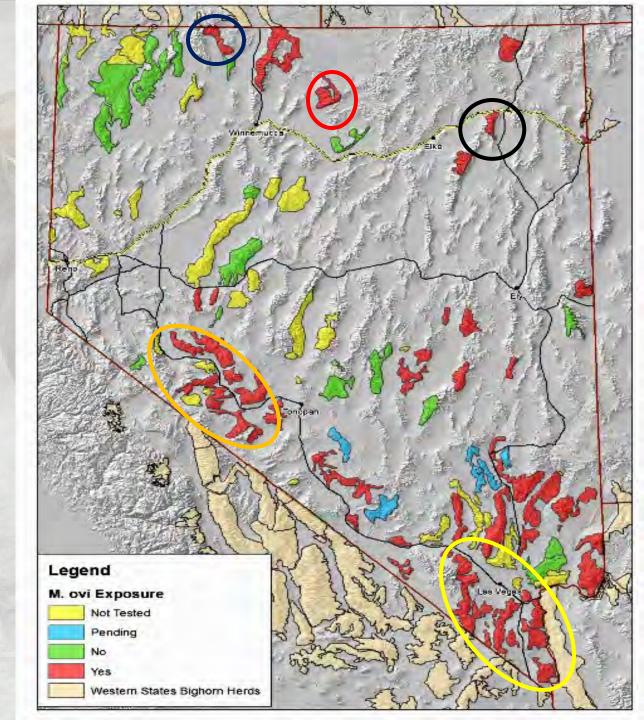








Nevada herds M. ovi status



Do not under estimate the distances that rams may foray



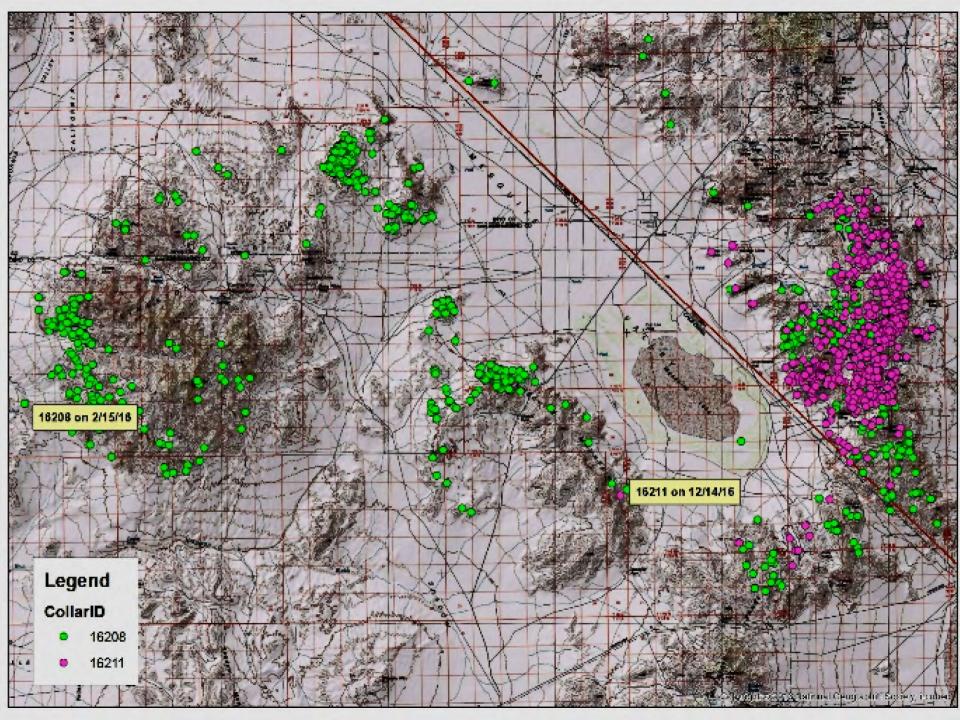


Photo by The Bighorn Institute



To maintain healthy and viable herds To keep wild sheep on the mountain Separation must be maintained

Thank you